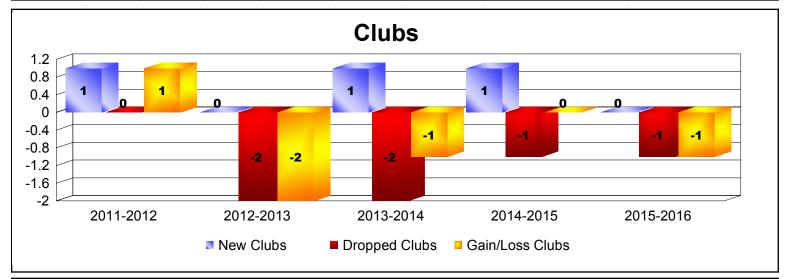
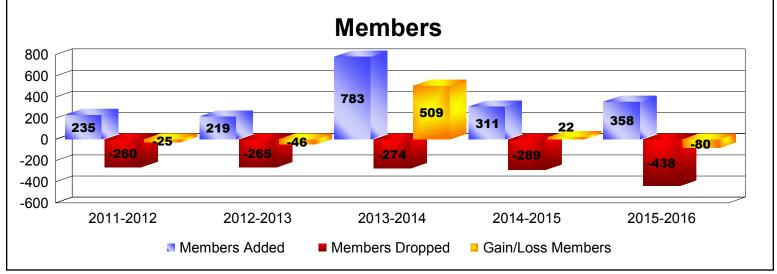
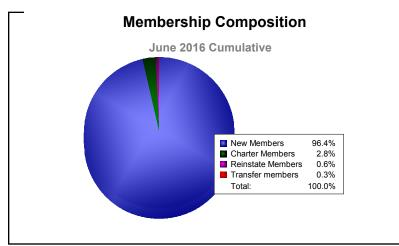
District 333 A

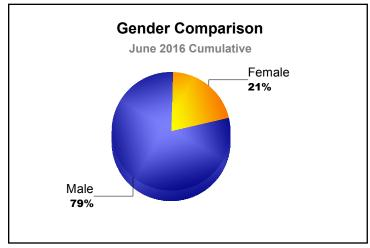
As of June 2016 Cumulative

Year	New Clubs	Dropped Clubs	Gain/ Loss Clubs	New Members	Charter Members	Reinstate Members	Transfer Members	Total Member Added	Total Members Dropped	Gain/ Loss Members
2011-2012	1	0	1	205	24	4	2	235	-260	-25
2012-2013	0	-2	-2	189	2	2	26	219	-265	-46
2013-2014	1	-2	-1	757	20	4	2	783	-274	509
2014-2015	1	-1	0	238	20	2	51	311	-289	22
2015-2016	0	-1	-1	345	10	2	1	358	-438	-80
Average	1	-1	-1	347	15	3	16	381	-305	76









MBR0065 Page 1 of 1 9/15/2016 10:43:48AM